| Boyfriend's Back | |
|---|---------------|
| PreCompany Group 1 | Miss Emily |
| Hair - Middle Part / Low Bun - tutorial available <u>https://youtu.be/YqpU_DN2nG8</u> Makeup - Tutorial videos <u>https://youtu.be/alF9bDhUa4E</u> <u>https://youtu.be/1lcvez57aqg</u> Tights - Tan tights - provided by 320 Dance | Costume Photo |
| Shoes - Can be purchased at Dance Design Bloch "Neo-Flex" SlipOn Tan Jazz (S0495L) | |
| lewelry - Purchased at 320 Dance TEAM Earrings TEAM Choker | |
| Accessories - Hairpiece - Secure to Right side of bun | |

Extra notes --

Adjust / Alter straps if needed by sewing or safety pin

Reference - Bling instruction email for blinging instructions.

| Mama I'm a Big Girl Now | |
|--|---------------------------|
| PreCompany Group 2 | Miss Jenn |
| | |
| Hair - Middle Part / Low Bun - tutorial available <u>https://youtu.be/YqpU_DN2nG8</u> | Costume Photo - BLACK |
| Makeup - Tutorial videos <u>https://youtu.be/alF9bDhUa4E</u> <u>https://youtu.be/1lcvez57aqg</u> | |
| Tights - Tan Tights - provided by 320 Dance | |
| Shoes - Can be purchased at Dance Design | |
| Bloch "Neo-Flex" SlipOn Tan Jazz (S0495L) | |
| Jewelry - PURCHASE AT 320 DANCE TEAM Earrings TEAM Choker | |
| Accessories - Gloves - Remove tag from inside Pink Hairbow - secure to right side of bun | |
| Extra notes Gloves can be secured with clear elastic rubl Alter/adjust secure straps if needed by sewi Reference Bling instruction email for blingin | ng or using a safety pin. |

| James Bond | |
|---|-----------------|
| Pre-Company Group 3 | Miss Tracey |
| | |
| Hair - Middle Part / Low Bun - tutorial available <u>https://youtu.be/YqpU_DN2nG8</u> | Costume Photo |
| Makeup - Tutorial videos <u>https://youtu.be/alF9bDhUa4E</u> <u>https://youtu.be/1lcvez57aqg</u> | |
| Tights - Tan tights - provided by 320 Dance | |
| Shoes - Can be purchased at Dance Design | |
| Girls: Bloch "Neo-Flex" SlipOn Tan Jazz (S0495L) Boys: Bloch "Neo-Flex" SlipOn Black Jazz (S0495L) | |
| Jewelry - Purchased at 320 Dance | |
| TEAM Earrings | |
| Accessories - Rhinestone Barrettes - on right side of bun | |
| Extra notes Secure neck closure with safety pin Reference Bling instruction email for blinging | g instructions. |

All That Jazz PreCompany Group 4 Miss Erin Hair -**Costume Photo** Middle Part / Low Bun - tutorial available https://youtu.be/YqpU DN2nG8 Makeup - Tutorial videos https://youtu.be/alF9bDhUa4E https://youtu.be/1lcvez57aqg Tights -Black fishnets - Capezio 3000 Purchase these at Dance Design Shoes - Can be purchased at Dance Design Bloch "Neo-Flex" SlipOn Black Jazz (S0495L) Jewelry - Purchased at 320 Dance **Team Earrings**

Accessories -

Hairpiece - Secure to Right Side of Bun Gloves - Remove tag from inside

Extra notes --

Gloves can be secured with clear elastic rubberband to secure in place.

Secure neck closure with safety pin

Reference Bling Instruction email for blinging instructions.

| I'm Coming Out | |
|--|---------------|
| K-1 Combo Tues 4:45pm | Miss Emily |
| Hair - Middle Part / Low Bun - tutorial available <u>https://youtu.be/YqpU_DN2nG8</u> | Costume Photo |
| Makeup - Tutorial videos <u>https://youtu.be/alF9bDhUa4E</u> <u>https://youtu.be/1lcvez57aqg</u> | |
| Tights - Tan tights - provided by 320 Dance | |
| Shoes - Can be purchased at Dance Design Bloch "Neo-Flex" SlipOn Tan Jazz Shoes (S0495L) | |
| Jewelry - NONE | |
| Accessories - Hairpiece - Secure to Right Side of Bun Gloves - Remove tag from inside | |
| Extra notes Gloves can be secured with clear elastic rubberband to secure in place. Adjust/Alter straps if needed by sewing or using a safety pin. Secure waistband to costume. Fluff tulle - use steamer - hang upside down. | |

| Ice Cream | |
|--|--|
| K-1 Combo Tues 5:45pm | Miss Emily |
| Hair - Middle Part / Low Bun - tutorial available <u>https://youtu.be/YqpU_DN2nG8</u> | Costume Photo |
| Makeup - Tutorial videos <u>https://youtu.be/alF9bDhUa4E</u> <u>https://youtu.be/1lcvez57aqg</u> | |
| Tights - Tan tights - provided by 320 Dance | |
| Shoes - Can be purchased at Dance Design Bloch "Neo-Flex" SlipOn Tan Jazz (S0495L) | |
| Jewelry - NONE | |
| Accessories - Hairpiece - Secure to Right Side of Bun | |
| Extra notes Remove middle straps - see Front Office if y Secure neck closure with safety pin. | ou missed pick up in class or have questions |

Adjust / Alter straps if needed by sewing or using a safety pin.

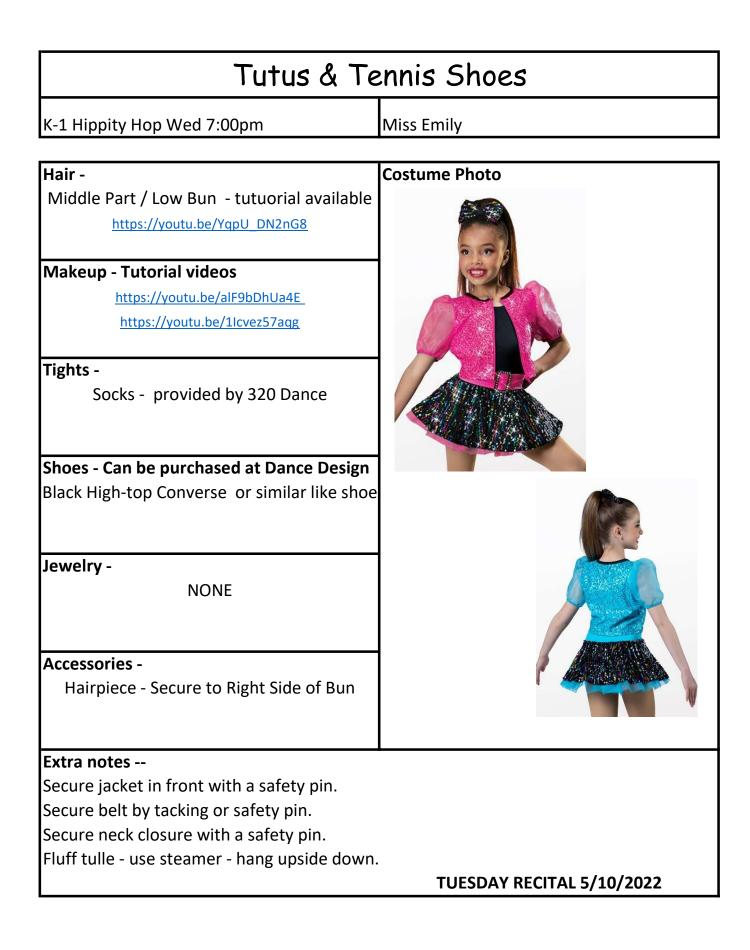
Fluff tulle - use steamer - hang upside down.

| Funky Monkey | |
|---|--|
| K-1 Performance Team Tuesday | Miss Emily |
| Hair - Middle Part / Low Bun - tutorial available <u>https://youtu.be/YqpU_DN2nG8</u> | Costume Photo - PURPLE |
| Makeup - Tutorial videos <u>https://youtu.be/alF9bDhUa4E</u> <u>https://youtu.be/1lcvez57aqg</u> | |
| Tights - Tan tights - provided by 320 Dance | |
| Bloch "Neo-Flex" SlipOn Tan Jazz (S0495L) | |
| Jewelry - Purchased at 320 Dance Team Earrings | |
| Accessories - Hairpiece - secured to right side of bun | |
| Extra notes Tack down the bow by sewing or safety pins Secure neck closure with safety pin Adjust/Alter straps if needed by sewing or u Fluff tulle - use steamer - hang upside down Reference - Bling instruction email for blingi | sing a safety pin . MONDAY RECITAL 5/9/2022 |

| Mermaid Party | |
|--|---------------------------|
| K-1 Combo Wed 5:00pm | Miss Tara |
| Hair - Middle Part / Low Bun - tutorial available <u>https://youtu.be/YqpU_DN2nG8</u> | Costume Photo |
| Makeup - Tutorial videos <u>https://youtu.be/alF9bDhUa4E</u> <u>https://youtu.be/1lcvez57aqg</u> | |
| Tights - Tan tights provided by 320 Dance | |
| Shoes - Can be purchased at Dance Design Bloch "Neo-Flex" SlipOn Tan Jazz (S0495L) | |
| Jewelry - NONE | |
| Accessories - Hairpiece - Secure to Right Side of Bun | |
| Extra notes Secure the neck closure with a safety pin. | L |
| | TUESDAY RECITAL 5/10/2022 |

| Walk the Dinosaur | |
|---|----------------------------------|
| K-1 Combo Wed 5:30pm | Miss Emily |
| Hair - Middle Part / Low Bun - tutorial available <u>https://youtu.be/YqpU_DN2nG8</u> | Costume Photo |
| Makeup - Tutorial videos <u>https://youtu.be/alF9bDhUa4E</u> <u>https://youtu.be/1lcvez57aqg</u> | |
| Tights - Tan tights - provided by 320 Dance | |
| Shoes - Can be purchased at Dance Design Bloch "Neo-Flex" SlipOn Tan Jazz (S0495L) | |
| Jewelry - NONE | |
| Accessories - Hairpiece - Secured to the Right Side of Bun | |
| Extra notes Alter / Adjust straps if needed by sewing or a Secure middle waistband straps to costume Fluff tulle - use steamer - hang upside down | by tacking or using safety pins. |

| Peppermint Twist | |
|---|---------------------|
| K-1 Perf Team Wed 6:30pm | Miss Emily |
| Hair - Middle Part / Low Bun - tutorial available <u>https://youtu.be/YqpU_DN2nG8</u> | Costume Photo - RED |
| Makeup - Tutorial videos https://youtu.be/alF9bDhUa4E https://youtu.be/1lcvez57agg | |
| Tights - Tan tights - provided by 320 Dance | |
| Shoes - Can be purchased at Dance Design Bloch "Neo-Flex" SlipOn Tan Jazz (S0495L) | |
| Jewelry - Purchased at 320 Dance Team Earrings Team Chokers | |
| Accessories - Hairpiece - Secure to Right Side of Bun | |
| Extra notes Secure neck closure with a safety pin. Adjust/Alter straps if needed by sewing or u Fluff tulle - use steamer - hang upside down Reference Bling Instruction email for blingin | |

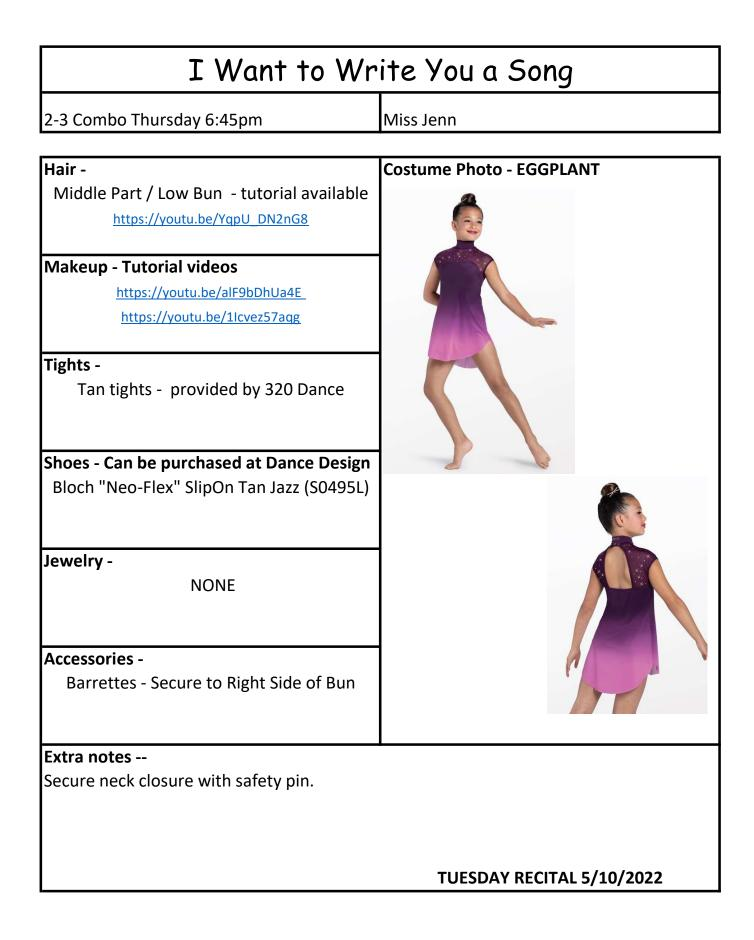


| My Own Drum | |
|---|---------------|
| K-1 Hippity Hop Thurs 5:45pm | Miss Emily |
| Hair - Middle Part / Low Bun - tutorial available <u>https://youtu.be/YqpU_DN2nG8</u> | Costume Photo |
| Makeup - Tutorial videos <u>https://youtu.be/alF9bDhUa4E</u> <u>https://youtu.be/1Icvez57aqg</u> | |
| Tights - Knee high socks - provided by 320 Dance | |
| Shoes - Can be purchased at Dance Design Black High-top Converse or similar like shoe | |
| Jewelry - NONE | |
| Accessories - Hairpiece - Secure around Bun | |
| Extra notes Secure neck closure with a safety pin. Adjust / Alter strap if needed by sewing or b Fluff tulle - use steamer - hang upside down Tack bow by sewing or using safety pins. | |

| Show Off | |
|--|-----------------------------|
| K-3 Music Theater Tues 5:00pm | Miss Jenn |
| Hair - Middle Part / Low Bun - tutorial available <u>https://youtu.be/YqpU_DN2nG8</u> | Costume Photo |
| Makeup - Tutorial videos <u>https://youtu.be/alF9bDhUa4E</u> <u>https://youtu.be/1lcvez57aqg</u> | |
| Tights - Tan tights - provided by 320 Dance | |
| Shoes - Can be purchased at Dance Design Bloch "Neo-Flex" SlipOn Tan Jazz (S0495L) | |
| Jewelry - NONE | |
| Accessories - Hairpiece - Secure to Right Side of Bun | |
| Extra notes Secure neck closure with safety pin. Adjust/Alter straps if needed by sewing or u Tack appliques down if needed. Gloves can be secured with clear elastic rubl Fluff tulle - use steamer - hang upside down | perband to secure in place. |

| 2nd-3rd Combo Tuesday 5:45pm | Miss Jenn |
|--|---------------|
| Hair - Middle Part / Low Bun - tutorial available <u>https://youtu.be/YqpU_DN2nG8</u> | Costume Photo |
| Makeup - Tutorial videos <u>https://youtu.be/alF9bDhUa4E</u> <u>https://youtu.be/1lcvez57aqg</u> | |
| Tights - Tan tights - provided by 320 Dance | |
| Shoes - Can be purchased at Dance Design | |
| Bloch "Neo-Flex" SlipOn Tan Jazz (S0495L) | |
| Jewelry - NONE | |
| Accessories - Hairpiece - Secure to Right Side of Bun | |
| Extra notes Place safety pin on back hook closure at nec Adjust / Alter straps if needed by sewing or l | |

| Boogie Bugle Boy | |
|---|---------------|
| 2-3 Performance Team Tues 6:45pm | Miss Jenn |
| Hair - Middle Part / Low Bun - tutorial available <u>https://youtu.be/YqpU_DN2nG8</u> | Costume Photo |
| Makeup - Tutorial videos <u>https://youtu.be/alF9bDhUa4E</u> <u>https://youtu.be/1lcvez57aqg</u> | |
| Tights - Tan tights - provided by 320 Dance | |
| Shoes - Can be purchased at Dance Design Bloch "Neo-Flex" SlipOn Tan Jazz (S0495L) | |
| Jewelry - Purchased at 320 Dance Team Earrings | |
| Accessories - Hat - Secure on the left side | |
| Extra notes Secure neck closure with safety pin Secure Belt to costume by tacking or safety pins. Fluff tulle - use steamer - hang upside down. Reference Bling Instruction email for blinging instructions. MONDAY RECITAL 5/9/2022 | |



| Wom | an Up |
|---|---------------|
| 2-3 Performance Team Thursday 7:45pm | Miss Jenn |
| Hair - Middle Part / Low Bun - tutorial available <u>https://youtu.be/YqpU_DN2nG8</u> | Costume Photo |
| Makeup - Tutorial videos <u>https://youtu.be/alF9bDhUa4E</u> <u>https://youtu.be/1lcvez57aqg</u> | |
| Tights - Tan tights - provided by 320 Dance | |
| Shoes - Can be purchased at Dance Design Bloch "Neo-Flex" SlipOn Tan Jazz (S0495L) | |
| Jewelry - Purchased at 320 Dance Team Earrings | |
| Accessories - Hairpiece - Secure to Right Side of Bun | |
| Extra notes Secure neck closure with safety pin. Be sure tights don't show in the back - secur Reference Bling instruction email for bling in | nstructions. |

Tack collar pieces down by sewing or using safety pins.

| Better Place | |
|--------------------------|--|
| Miss Tracey | |
| Costume Photo - EGGPLANT | |
| | |
| | |
| | |
| | |
| | |
| | |

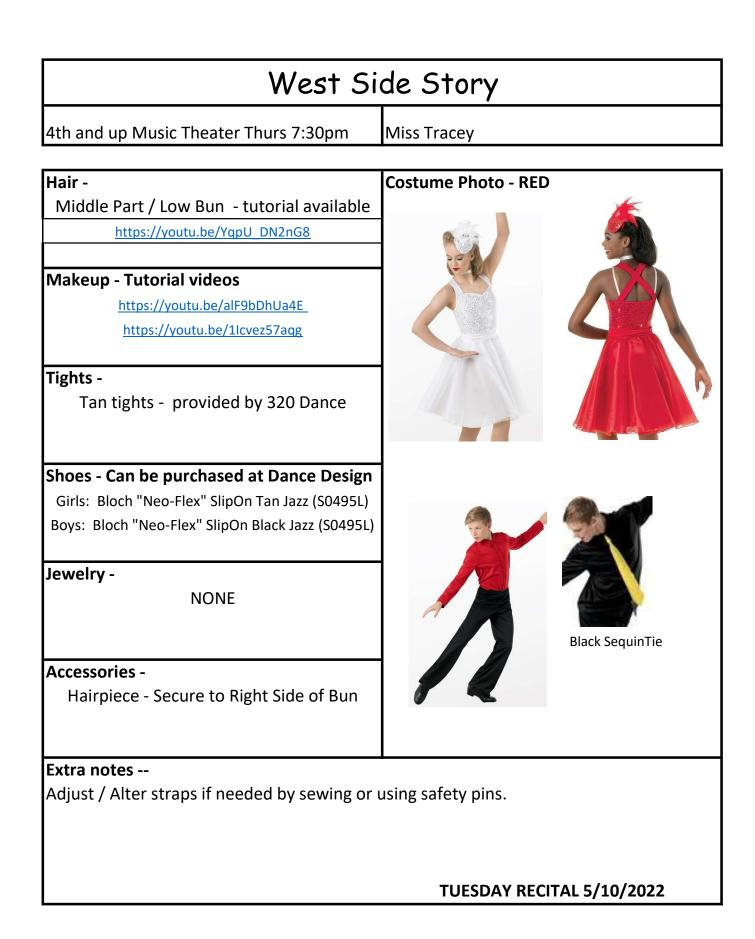
Extra notes --

Secure neck closure with safety pin.

If neck closure is too tight - you can always unsnap and secure with two small safety pins. If bra is needed/desired - be sure it is nude and doesn't show in the back.

| Like | That |
|--|-------------------------|
| 4-5 Jazz/Leaps/Turns 6:15pm | Miss Tracey |
| Hair - Middle Part / Low Bun - tutorial available <u>https://youtu.be/YqpU_DN2nG8</u> | Costume Photo - PURPLE |
| Makeup - Tutorial videos <u>https://youtu.be/alF9bDhUa4E</u> <u>https://youtu.be/1lcvez57aqg</u> | |
| Tights - Tan tights - provided by 320 Dance | |
| Shoes - Can be purchased at Dance Design Bloch "Neo-Flex" SlipOn Tan Jazz (S0495L) | |
| Jewelry - NONE | |
| Accessories - NONE | |
| Extra notes Secure neck closure with safety pin. Secure belt by tacking or safety pin. | |
| | MONDAY RECITAL 5/9/2022 |

| Conga | |
|--|---------------------|
| 4-5 Performance Team Tues 7:15pm | Miss Tracey |
| Hair - Middle Part / Low Bun - tutorial available <u>https://youtu.be/YqpU_DN2nG8</u> | Costume Photo - RED |
| Makeup - Tutorial videos <u>https://youtu.be/alF9bDhUa4E</u> <u>https://youtu.be/1lcvez57aqg</u> | |
| Tights - Tan tights - provided by 320 Dance | |
| Shoes - Can be purchased at Dance Design Bloch "Neo-Flex" SlipOn Tan Jazz (S0495L) | |
| Jewelry - Purchased at 320 Dance Team Earrings | |
| Accessories - Flower - Secure to Right Side of Bun | |
| Extra notes Secure neck closure with safety pin. Reference Bling Instruction email for blinging instructions. | |
| MONDAY RECITAL 5/9/2022 | |



| Hear | tburn | |
|---|---------------------------|--|
| 6+ Jazz/Leaps/Turns 6:00pm | Miss Tracey | |
| Hair - Middle Part / Low Bun - tutorial available <u>https://youtu.be/YqpU_DN2nG8</u> | Costume Photo - RED | |
| Makeup - Tutorial videos <u>https://youtu.be/alF9bDhUa4E</u> <u>https://youtu.be/1lcvez57aqg</u> | | |
| Tights - Tan tights - provided by 320 Dance | | |
| Shoes - Can be purchased at Dance Design Girls: Bloch "Neo-Flex" SlipOn Tan Jazz (S0495L) Boys: Bloch "Neo-Flex" SlipOn Black Jazz (S0495L) | | |
| Jewelry - NONE | Boys: Red sequin | |
| Accessories - NONE | top and black pants | |
| Extra notes Adjust / Alter straps if needed by sewing or | by using safety pins. | |
| | TUESDAY RECITAL 5/10/2022 | |

| Say You Won't Let Me Go | |
|---|--|
| 6+ Ballet/Lyrical Wed 7:00pm | Miss Lindsay |
| Hair - Middle Part / Low Bun - tutorial available <u>https://youtu.be/YqpU_DN2nG8</u> | Costume Photo - BLACK CHERRY |
| Makeup - Tutorial videos <u>https://youtu.be/alF9bDhUa4E</u> <u>https://youtu.be/1lcvez57aqg</u> | |
| Tights - Tan tights - provided by 320 Dance | |
| Shoes - Can be purchased at Dance Design Girls: Bloch "Neo-Flex" SlipOn Tan Jazz (S0495L) Boys: Bloch "Neo-Flex" SlipOn Black Jazz (S0495L) | Boys: Need BLACK |
| Jewelry - NONE | tank top underneath the burgundy top! |
| Accessories - Barrettes - Secure to the Right Side of Bun | |
| Extra notes Secure neck closure with safety pins. Adjust / Alter straps if needed by sewing or | using safety pins. |

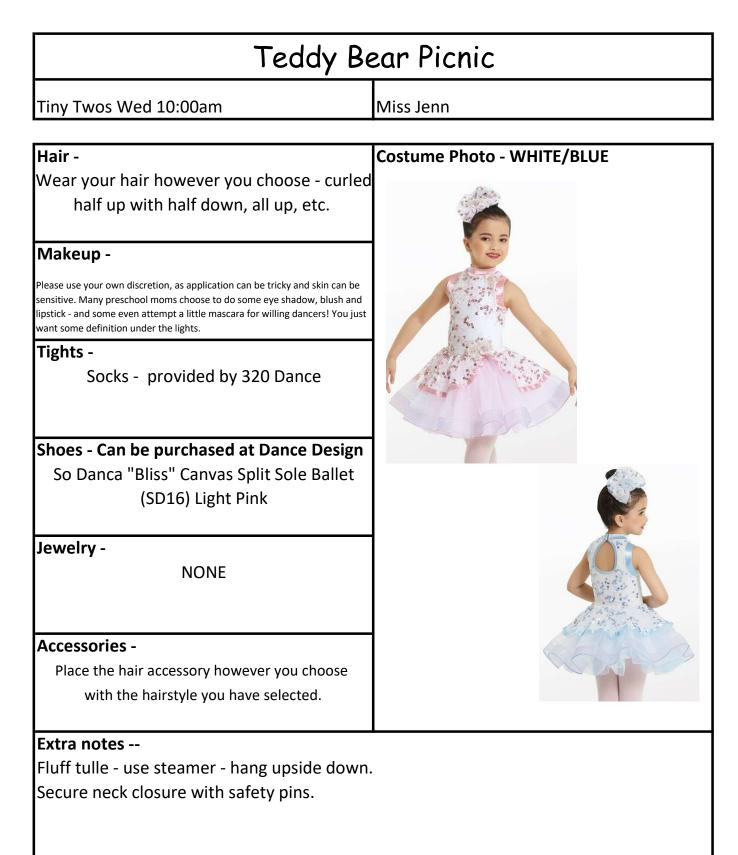
| Wake | Me Up |
|---|--|
| 6+ Performance Team Wed 8:00pm | Miss Lindsay |
| Hair - Middle Part / Low Bun - tutorial available <u>https://youtu.be/YqpU_DN2nG8</u> | Costume Photo - BLACK |
| Makeup - Tutorial videos <u>https://youtu.be/alF9bDhUa4E</u> <u>https://youtu.be/1lcvez57aqg</u> | |
| Tights - Tan stirrup tights - provided by 320 Dance | |
| Shoes - Can be purchased at Dance Design Girls: Capezio "Pirouette II" Leather Tan HO61 Boys: Bloch "Neo-Flex" SlipOn Black Jazz (S0495L) | Boys: Red long sleeve shirt and black pants. |
| Jewelry - Earrings | |
| Accessories - Barrettes - Secure to the Right Side of Bun | |
| Extra notes | <u> </u> |

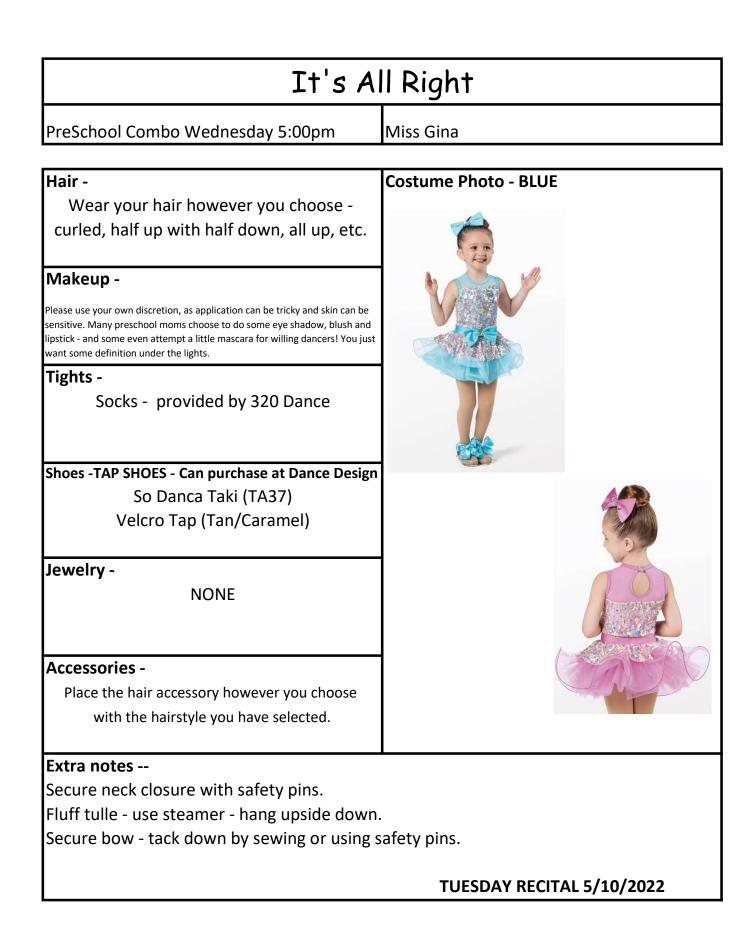
Secure neck closure with safety pins.

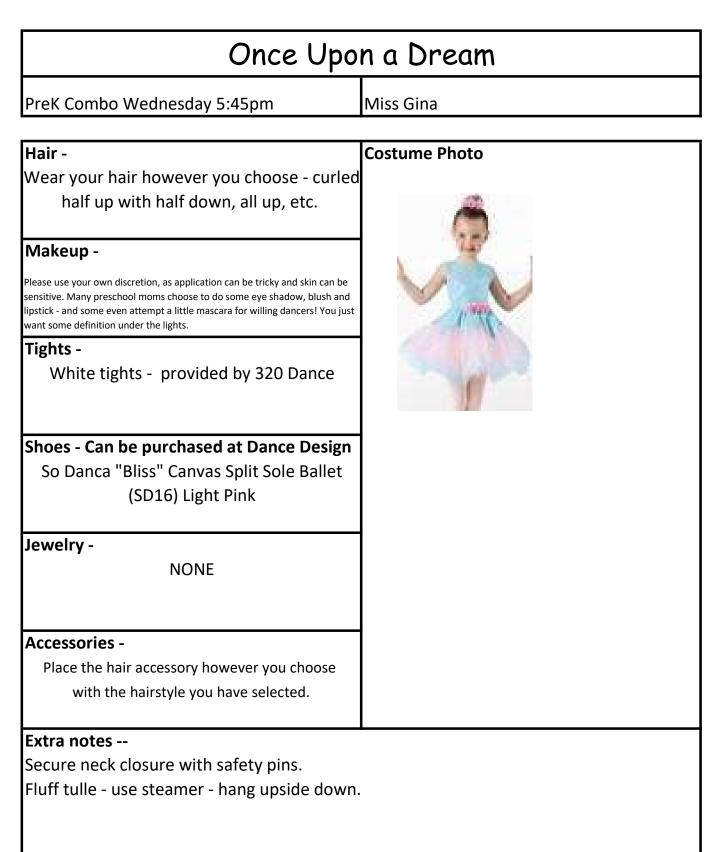
Be EXTRA CAREFUL putting this costume on and off....pull from the sides not the straps! Reference Bling Instruction email for blinging instructions.

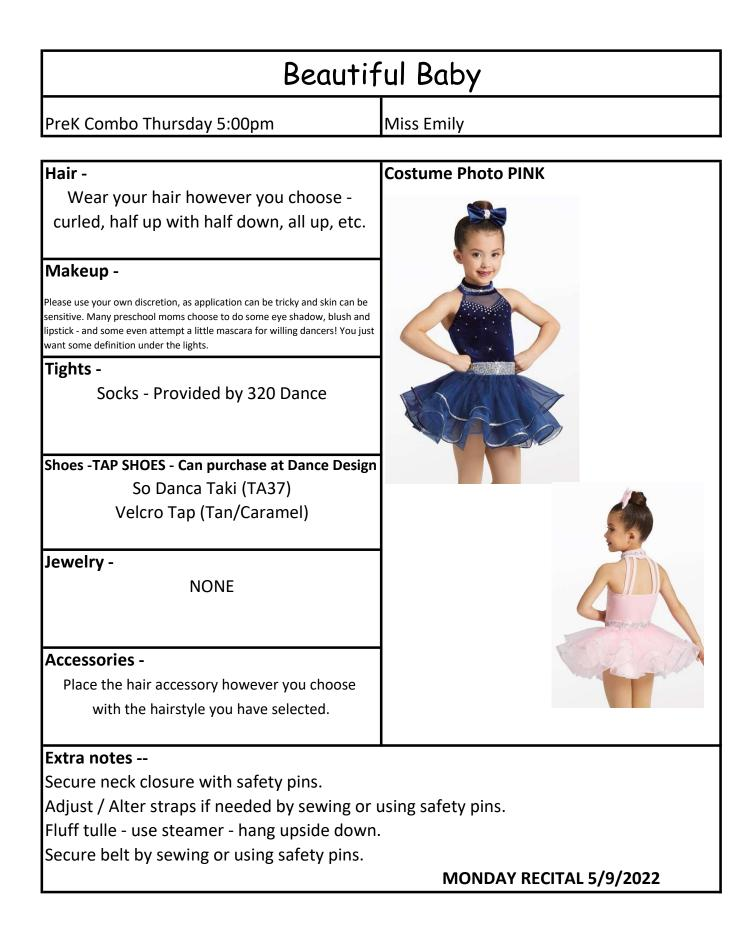
| That's My Girl | |
|--|---------------|
| Beg/Int Acro Thursday 5:00pm | Miss Jenny |
| Hair - Middle Part / Low Bun - tutorial available <u>https://youtu.be/YqpU_DN2nG8</u> | Costume Photo |
| Makeup - Tutorial videos <u>https://youtu.be/alF9bDhUa4E</u> <u>https://youtu.be/1lcvez57agg</u> | |
| Tights - No tights | |
| Shoes - Barefeet / No shoes | |
| Jewelry - No jewelry | |
| Accessories - No accessories | |
| Extra notes Use safety pin to secure the back snaps on neck. | |
| TUESDAY RECITAL 5/10/2022 | |

| Skidamarink | |
|---|----------------------|
| Tiny Twos Tuesday 4:30pm | Miss Jenn |
| | |
| Hair - Wear your hair however you choose - curled, half up with half down, all up, etc. | Costume Photo - PINK |
| Makeup - Please use your own discretion, as application can be tricky and skin can be sensitive. Many preschool moms choose to do some eye shadow, blush and lipstick - and some even attempt a little mascara for willing dancers! You just want some definition under the lights. | |
| Tights - Socks - provided by 320 Dance | |
| Shoes - Can be purchased at Dance Design So Danca "Bliss" Canvas Split Sole Ballet (SD16) Light Pink | |
| Jewelry - NONE | |
| Accessories - Place the hair accessory however you choose with the hairstyle you have selected. | |
| Extra notes Fluff tulle - use steamer - hang upside down Secure neck closure with safety pin. Secure bow by tack down with sewing or us | |











Adjust / Alter straps if needed by sewing or using safety pins. Fluff tulle - Use steamer - Hang upside down.

| Space | e Jam |
|--|-------------------------|
| 2nd-5th Hip Hop Thursday 5:00pm | Mr. Zen |
| Hair - Middle Part / Low Bun - tutorial available <u>https://youtu.be/YqpU_DN2nG8</u> | Costume Photo |
| Makeup - Tutorial videos <u>https://youtu.be/alF9bDhUa4E</u> <u>https://youtu.be/1lcvez57aqg</u> | 1 |
| Tights - NONE | |
| Shoes - ALL WHITE sneakers of your choice any brand/style | |
| Jewelry - NONE | |
| Accessories - NONE | |
| Extra notes Double tie sneakers! | |
| | MONDAY RECITAL 5/9/2022 |

| Like a G6 | |
|---|--|
| 6+ Hip Hop Thursday 5:45pm | Mr. Zen |
| Hair - Middle Part / Low Bun - tutorial available <u>https://youtu.be/YqpU_DN2nG8</u> Makeup - Tutorial videos <u>https://youtu.be/alF9bDhUa4E</u> <u>https://youtu.be/1lcvez57aqg</u> | Costume Photo Your own version of a BLACK & LIME GREEN hip-hop outfit! |
| Tights - NONE | Outfit Ideas: Sweatpants Leggings Biker Shorts |
| Shoes - ALL WHITE sneakers of your choice any brand/style | Hoodies Tank Tops Plaid Flannel Shirts T-Shirts |
| Jewelry - NONE | Socks Hats Jerseys Fanny Packs |
| Accessories - | |
| NONE | |
| Extra notes Double tie sneakers! | |
| | TUESDAY RECITAL 5/10/2022 |